User Manual for E-registration

<u>Index</u>

		Page No
1.	Form-6 Registration	2
2.	Know your Application Status	6

Form-6 Registration

1. E-Registration form

					E-RE	GIST	ra1	IOI	N-FORM 6					Home
Application for i	1	ApplicationID:												
То,											ze should X height) and not			Browse
The Electoral Registration Officer *Assembly Constituency: Please Select										more tha	in 100KB.			Upload
*Assembly Const	Know Y	our A	semb	oly Constituency										
Sir, I request that my in support of my								stitue	ncy. Particulars					
I. Applicant's Details:														
*Name:							*		Surname (if any):				
*పేరు:									ఇంటి పేర):				
Age as on 1st Jar	nuary 2011:	*Years:		Months:		*Ge	ender(M	lale/Fe	male/Others): -S	elect-	•			
Date of birth it	f you know:	Day:		Month:		Yea	r:							
Disease of Lindba	*Village/ Town:													
Place of birth:	*District:								*State	::				
Father's /Mother's /Husband's Relation	Husband's Relation						*		Surname (if any):				
Type* -Select- ▼	*పీరు:								ఇంటి పేరు):				
II. Particulars of	f place of p	present	ordinar	y Reside	nce(F	ull add	ress)							
*House/Do	or number:													
*Street /Area /Local	lity /Mohalla /Road:						*		*Town/ Village	e:				*
*	Post Office:								*Pin Code	e:				
*Tehsil/ Talu				*		*Distric	t:							
III. Details of m	ember(s)	of applic	cant's f	amily alr	ready	include	ed in t	he cu	ırrent electoral	roll of th	ne Consti	tute	ncy:	
Name: Relations					tionship	licant:	RPart number of the roll of the Constitutency:		Serial number in the Part:			Elector's Photo Identity Card Number:		
1.			-Se	lect-	•		L							
2.					lect-	~								
Mobile No:								Rema	arks:					
Email-Id:														.::
IV. Declaration														
I hereby declare (1) I am a citiz			knowledg	ge and beli	it :-	_		_			_			
(2) I am ordinarily residant at the address gives in para II above since date month Year (3) I have not applied for the inclusion of my name in the electroal roll for any other constituency; (4) "My name has not already been included in the electoral roll for this or any other assembly constituency;														
*My name have been included in the electoral roll for Constituency in State in which I was ordinarily resident earlier at the address mentioned below and if so, I request that the same my be deleted from that electoral roll.														
Full Address (Earlier Place of ordinary resodence) Electors Photo Identity Card number (if already issued)														
Date of issue : Ex:01/01/1980														
									anslate	Save	Clear			

1. Select Assembly Constituency

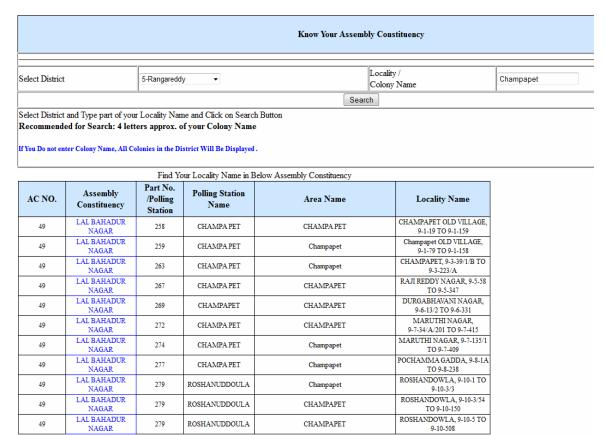
- If you don't know the assembly Constituency, you have to click on the link beside the box.
 Know your Assembly Constituency
- A page will be displayed, where you have to select the district and then enter the village/locality name and click on the search option, you will get the constituency name for your locality.



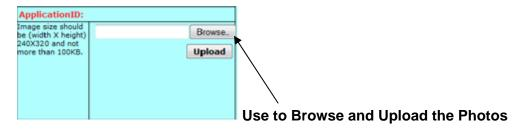
Select the District

Enter the Locality Name

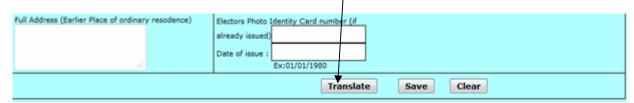
For Example:



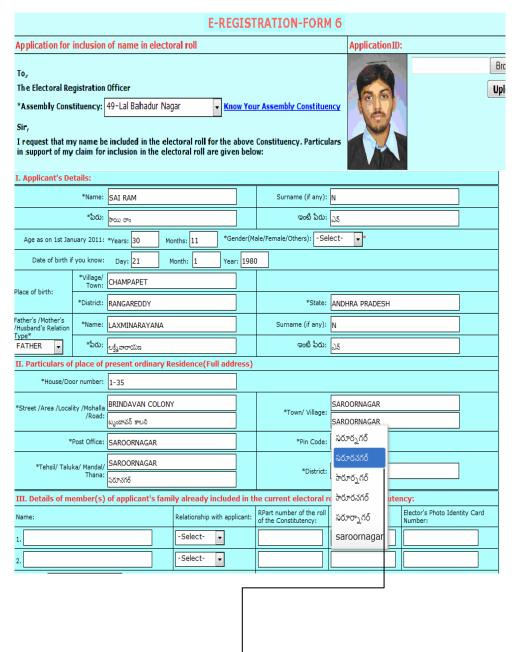
- 2. Fill the following details
 - Applicant's Details.
 - Particulars of place of present ordinary residence(Full Address
 - Details of Member(s) of applicant's family if already included in the current electoral roll of the constituency.
- 3. Upload your Photo using browse option. Here you select only .jpg images and image size must be less than 100 KB and width and height must be 240 X 320.



4. Once completion of all the details click on the "Translate" option so that the form can be transform from English to Telugu.



5. Check the details after it translates to Telugu. If there is any correction required, you can make corrections same as Google Telugu translator shown bellow.

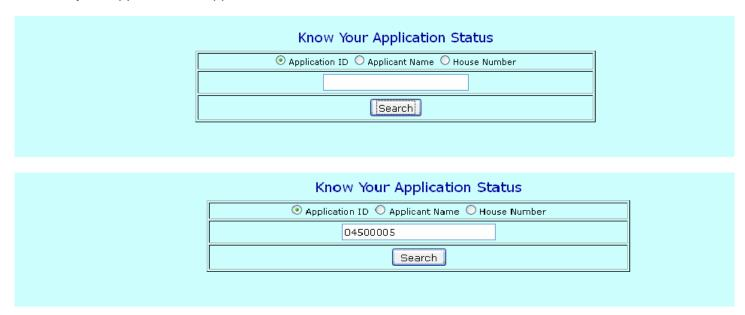


You can make corrections by typing in English, use the space bar and then back space, and then you will get a dropdown list as shown above. From that you can select the correct word.

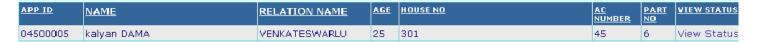
- 6. After completion the all the details as above, click on save button so as the save the application.
- 7. After save, a unique application ID will be generated and prompt on screen.
- 8. The Application ID may be preserved for knowing the application status.

Know your Application Status

Enter your Application ID/Applicant Name/House No, then Click Search.



The status of application will be displayed as below



Click on view Status to know your current status of application.

